

BACK TO SCHOOL BUNDLE

Engaging Educational Activities, Worksheets, Templates & Al Tools for Teachers of English.







Mon	
Tue	
Wed	
Thurs	
Fri	
Sat	
Sun	

LESSON PLAN

Date:	Grade:		Subject:
Topic:		Lesson:	
Objectives:		Materials:	
Activities and Practice:			
Assessment:		Notes:	

Back To School GOAL SETTING

HOW CAN I DEVELOP MY SKILLS?

NAME:

DATE:

HOW CAN I EMPOWER STUDENTS' LEARNING?

HOW CAN I BUILD A POSITIVE LEARNING CLASSROOM?

HOW CAN I CREATE A WORK-LIFE BALANCE?

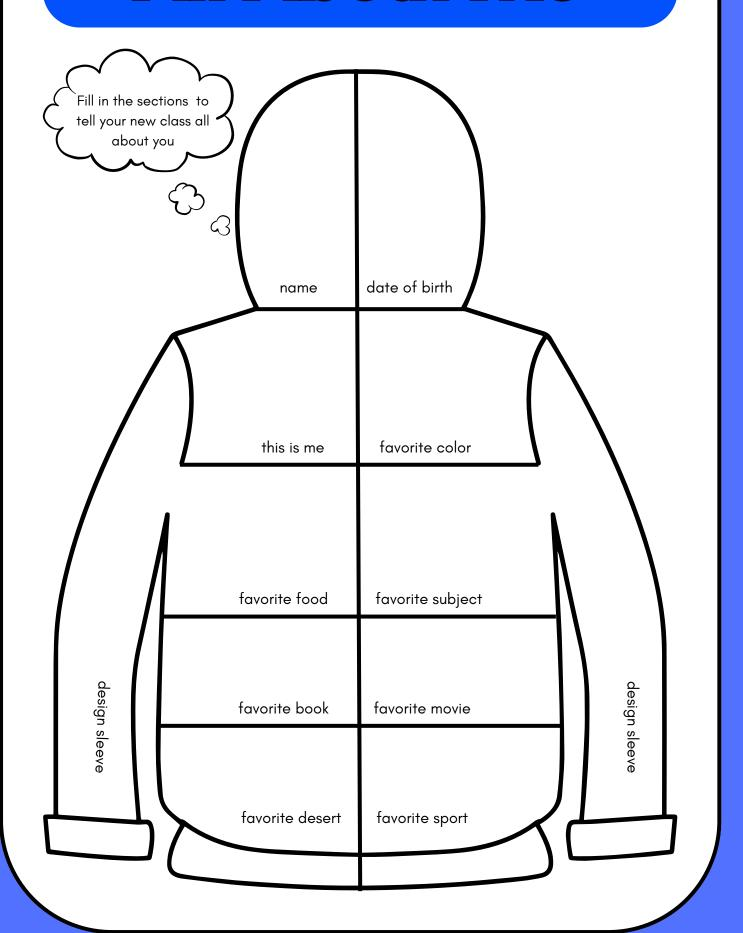
HOW CAN I IMPROVE MY OWN ORGANIZATION?

VACATION TIMES

ALL THE LATEST BREAKING NEWS FROM MY VACATION

HOLIDAY HIGHLIGHTS	
PERSONAL LEARNING	Picture: Me on my holiday FRIENDS I SAW
A fun fact I learned over the break is	SKILL I PRACTICED

All About Me



ALL ABOUT ME

NAME:

BIRTHDAY:

AGE:

SCHOOL:

FAVOURITES

FOOD:

GAME:

SPORT:

INTERESTS

01.

02.

03.

WHEN I GROW UP, I WANT TO BE:

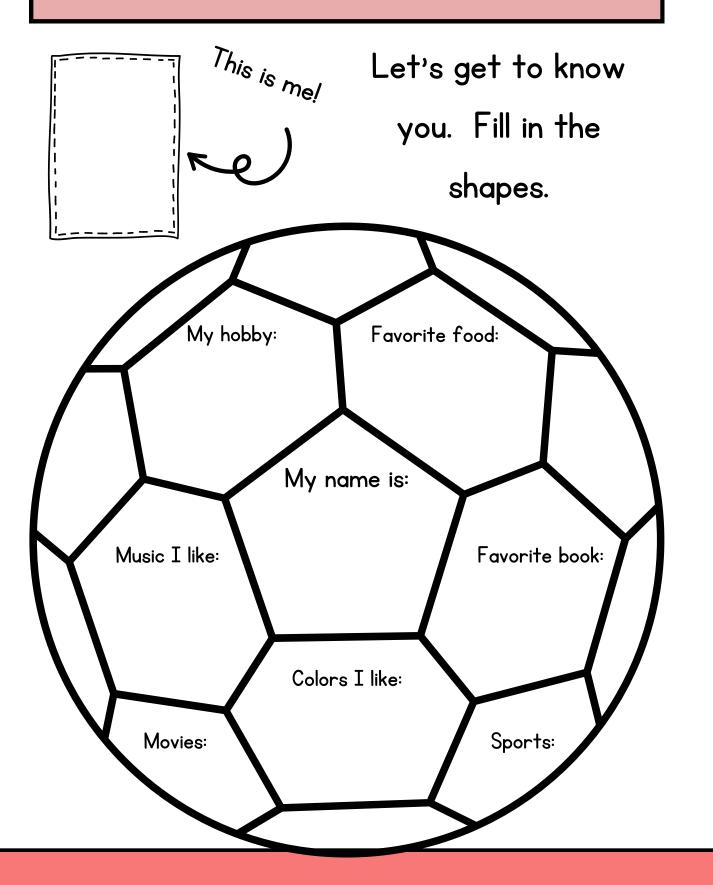
I AM INTERESTED IN:

All About Me Art-phone

Draw and write all about you. You can also use pictures from the library to create your art-phone.

	Name:	
Age	My family	Favorite food
Best animal	Favorite color	Best subject
l love	I don't like	I am good at

ALL ABOUT ME



Let's Get To Know You!

Personal Information Name Class Birthday

Favorite Things Movie Book Game Subject

Rate your learning styles from one to five stars. Visual Auditory Kinesthetic

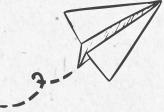
How Do You Learn Best?



Your Strengths
What are some of your biggest academic strengths?
Your Weaknesses
Your weaknesses
What are some of your biggest academic weaknesses?



STUDENT INTEREST SURVEY



PERSO	NAL info
MY favourite THINGS:	- Hobbies & INTERESTS: -
MUSIC ARTIST:	SPORTS, CLUBS OR OTHER ORGANISATIONS I'M INVOLVED IN:
MUSIC GENRE:	ORGANISATIONS I WINVOLVED IN.
LOCATION:	
FOOD:	
DRINK:	HOBBIES. INTERESTS OR ACTIVITIES

HOBBIES, INTERESTS OR ACTIVITIES I ENJOY OUTSIDE OF SCHOOL:

Academic	INTEDECTO
11/19/9/01/01	INIERESIS

FAVOURITE SUBJECT:

LEAST FAVOURITE SUBJECT:

DREAM CAREER:

COLOUR:

MOVIE:

EVENT:

TV SHOW:

IN THIS SUBJECT, I FEEL CONFIDENT WITH:

IN THIS SUBJECT, I STRUGGLE WITH:

LEARNING style

HOW DO YOU LEARN BEST? (e.g. visual, auditory, kinesthetic, reading/writing)

WHAT CLASSROOM ACTIVITIES DO YOU ENJOY?
(e.g. individual work, group work, class discussions, reading, hands-on activities)

HOW DO YOU FEEL ABOUT COLLABORATIVE OR GROUP LEARNING ACTIVITIES?

HOW CONFIDENT ARE YOU WITH USING TECHNOLOGY FO LEARNING? Do you prefer digital or physical textbooks and resources?

HOW DO YOU STAY ORGANISED? (e.g. Planners, digital tools, to-do lists)

WHAT STUDY TECHNIQUES HAVE YOU FOUND MOST EFFECTIVE FOR YOU? (e.g. mnemonic devices, flashcards, mind maps, group study, timed practice)

Classroom SUPPORT:

HOW DO YOU PREFER TO COMMUNICATE WITH TEACHERS? (e.g. in-person during class, in-person outside class, email, messaging)

WHAT CHALLENGES DO YOU FACE WHEN STUDYING OR COMPLETING CLASS WORK OR ASSIGNMENTS?

HOW CAN TEACHERS BEST SUPPORT YOU IN YOUR STUDIES?

ANYTHING ELSE YOU'D LIKE ME TO KNOW?

Getting to Know You Son BINGO

Find someone that fits each description and write his/her name in the corresponding spaces.

SOMEONE WHO LOVES TO DANCE SOMEONE WHO HAS LONG HAIR SOMEONE WHO HAS A BROTHER SOMEONE WEARING GLASSES

SOMEONE WHO
IS AFRAID OF
SPIDERS

SOMEONE WHO LOVES FRUIT

SOMEONE WHO
CAN PLAY A
MUSICAL
INSTRUMENT

SOMEONE WHO LIKES TO READ BOOKS

SOMEONE WHO LOVES SPORTS

SOMEONE WHO IS AN ONLY CHILD SOMEONE WHO
CAN SPEAK
ANOTHER
LANGUAGE

SOMEONE WHO OWNS A PET

SOMEONE WHO IS LEFT HANDED SOMEONE WHO
IS SCARED OF
HEIGHTS


SOMEONE WHO LOVES TO SWIM SOMEONE WHO SHARES YOUR BIRTH MONTH



Find a classmate who matches each description. Write his/her name in the box.

The first person to fill five in the same row wins!

Someone who	Someone who	Someone who	Someone who	Someone who
is good at	is good at	hates	has a cat as a	has brothers
sports	singing	hamburgers	pet	and sisters
Someone who	Someone who	Someone who reads at night	Someone who	Someone who
loves camping	loves chocolate		loves art	likes fishing
Someone who	Someone who	Someone who	Someone who	Someone
plays a musical	speaks two	watches TV at	can ride a	whose favorite
instrument	languages	night	horse	color is yellow
Someone who	Someone who	Someone who	Someone who	Someone who
likes drawing	loves spinach	is vegetarian	walks to school	loves winter
Someone who is left-handed	Someone who wears glasses	Someone who knows how to whistle	Someone who has blond hair	Someone who likes dancing

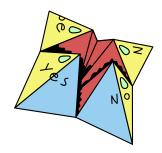


Back to School Classmate Bingo

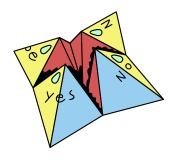
Find someone who...



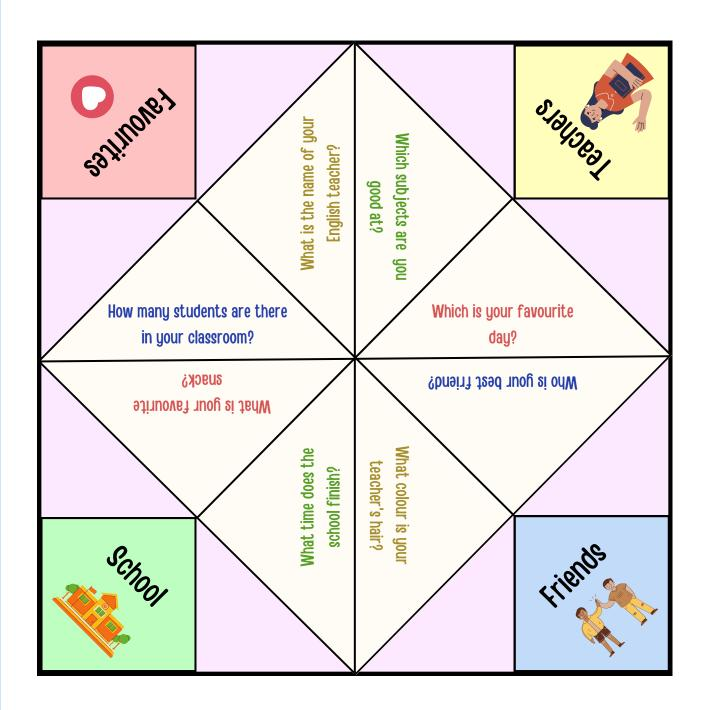
has been on a vacation abroad	is a new student	plays basketball	loves computer games
plays the guitar	knows how to swim	can ride a horse	loves to read
will have a birthday this month	has a sister	is moving to a new house	loves to skate
has a pet	loves English	has a brother	has been to a summer camp



Paper Chatterbox



Cut and fold the chatterbox below. Ask and answer with a friend.









Get a glimpse of What you and your classmates value the most in this activity!

.હુ



- 1. Imagine that you are living near an active volcano. After 500 years of inactivity, it began to spew dangerously hot rocks and ash. Authorities ask you to evacuate immediately for your safety.
- 2. Upon leaving, you are only allowed to bring a maximum of five (5) items with you. Which items would you choose?
- 3. List your chosen items in the space below.

List your 5 items here!

4. Get ready to introduce yourself and explain Why you chose those items.



 \Diamond



E



 \Diamond

Mix and Meet

Share something about yourself with a pop of color!

What You Need: A set of crayons

How To Play:

- Pick one crayon of any color.
- Read the question that corresponds to the color you picked.
- Share your answer with the class.
- Don't forget to listen to your classmates' answers too!

Questions:



Orange - What is your favorite snack?

Green - What is your favorite activity in school?


Blue - How many are you in your family?

Yellow - What do you want to be when you grow up?

Dark Brown - What is your favorite movie?



Write one thing about you in each square below. You can write your favorite food, instruments you play, your pet, and other fun trivia. Compare it with your classmates and put a check any common entries. Shout "Bingo!" if you have marked all the squares.



Back to School Word Search



Can you find the words hidden in the puzzle?

V	0	В	A	C	K	P	A	C	K	L	С
G	X	L	P	В	I	R	0	M	S	N	L
S	Н	E	M	E	S	I	E	В	С	S	A
Н	A	T	N	E	N	N	Н	Н	I	L	S
A	M	E	D	G	F	С	A	R	S	Т	S
R	S	A	C	L	A	I	I	L	S	0	R
P	T	С	G	U	G	P	I	L	0	R	0
E	E	Н	T	E	R	A	S	E	R	T	0
N	R	E	P	M	0	L	L	0	S	0	M
E	A	R	U	L	E	R	0	T	0	I	F
R	F	D	С	U	N	R	D	F	P	E	N
G	F	N	0	Т	Ε	В	0	0	K	Ε	T

BACKPACK	SCISSORS	ERASER	RULER
PRINCIPAL	SHARPENER	TEACHER	GLUE
NOTEBOOK	CLASSROOM	PENCIL	PEN

Back to School Word Search



Can you find the words hidden in the puzzle?

٧	0	В	Α	С	K	P	Α	С	K	L	C
G	X	L	P	В	I	R	0	M	S	N	L
S	Н	E	M	E	S	1	E	В	C	S	Α
н	A	T	N	E	N	N	Н	Н	ı	L	S
A	M	E	D	G	F	C	Α	R	S	T	S
R	S	A	C	L	A	I	1	L	S	0	R
P	T	C	G	U	G	P	I	L	0	R	0
E	E	Н	T	E	R	Α	S	E	R	T	0
N	R	E	P	M	0	L	L	0	S	0	M
E	A	R	U	L	E	R	0	T	0	I	F
R	F	D	C	U	N	R	D	F	P	E	N
G	F	N	0	Т	E	В	0	0	K	E	Т

BACKPACK	SCISSORS	ERASER	RULER
PRINCIPAL	SHARPENER	TEACHER	GLUE
NOTEROOK	CLASSROOM	PENCII	PFN

BACK TO SCHOOL CROSSWORD 1 **PUZZLE** Read the clues below and fill in the grid. 4 6

Across

- **3.** A straight tool with markings used to
- measure and draw straight lines.
- **5.** A tool with two blades used for cutting
- paper, cardboard, and other materials.
- **6.** A colored wax stick used for drawing and coloring.

Down

- **1.** A bag worn on the back, used to carry
- books and school supplies.
- **2.** A book with blank pages for writing notes or recording information.
- **4.** A soft tool used to remove pencil marks or mistakes from paper.

BACK TO SCHOOL

Find and circle the 'back to school' vocabulary words.

н	0	М	E	W	0	R	K	S	С	I	Р	0	Т	G
ı	Х	R	D	E	Т	E	N	Т	I	0	N	Т	٧	U
S	L	Н	G	R	Υ	R	Α	D	N	0	С	E	S	ı
Т	I	Р	Z	W	Α	С	В	٧	Α	Υ	E	R	L	D
0	Т	J	N	S	Υ	М	S	М	Х	F	E	S	0	Α
R	E	W	F	0	R	В	Α	Х	0	W	Т	S	Q	N
Υ	R	E	L	Υ	Н	Т	I	S	S	Х	М	Р	S	С
R	Α	D	N	E	L	Α	С	N	S	R	С	I	S	E
0	Т	0	G	I	Υ	R	Α	Т	N	E	М	E	L	E
Т	U	W	0	R	K	I	N	G	R	Y	М	I	0	ı
ı	R	0	В	J	E	С	Т	I	٧	E	С	В	G	Α
N	E	М	Q	E	В	E	G	Α	U	G	N	Α	L	D
Α	Р	L	А	N	N	ı	N	G	F	٧	Р	U	I	Υ
J	S	Т	U	D	I	E	S	U	В	J	E	С	Т	S
E	С	N	E	L	L	E	С	Х	E	F	F	D	В	G

ANSWERS ASSEMBLY CALENDAR DETENTION DRAMA ELEMENTARY EXCELLENCE GUIDANCE HISTORY HOMEWORK JANITOR LANGUAGE **LITERATURE OBJECTIVE PLANNING SECONDARY STUDIES SUBJECTS TOPICS** WORKING

BACK TO SCHOOL

Find and circle the 'back to school' vocabulary words.

Н	0	М	Е	W	0	R	K	S	С	I	Р	0	T	G
1	Х	R	D	E	Т	E	N	Т	I	0	N	Т	٧	U
S	L	Н	G	R	Υ	R	А	D	N	0	С	E	S	1
Т	1	Р	Z	W	А	С	В	٧	Α	Υ	E	R	L	D
0	Т	J	N	S	Υ	M	S	М	Х	F	E	S	0	Α
R	Ε	W	F	0	R	В	A	х	0	W	Т	S	Q	И
Υ	R	E	L	Υ	Н	Т	ı	S	S	Х	М	Р	S	С
R	A	D	N	E	L	А	С	N	S	R	С	I	S	Е
0	Т	0	G	I	Υ	R	Α	Т	N	E	М	E	L	E
Т	U	W	0	R	K	-1	N	G	R	Υ	М	ı	0	ı
1	R	0	В	J	E	С	Т	1	٧	E	С	В	G	Α
Ν	E	М	Q	E	В	E	G	Α	U	G	N	A	L	D
A	Р	L	А	N	N	I	N	G	F	٧	Р	U	ı	Υ
J	S	Т	U	D	I	E	S	U	В	J	E	С	Т	S
E	С	N	E	L	L	E	С	Х	E	F	F	D	В	G

ANSWERS ASSEMBLY CALENDAR DETENTION DRAMA EXCELLENCE ELEMENTARY GUIDANCE HISTORY HOMEWORK JANITOR LANGUAGE SECONDARY LITERATURE OBJECTIVE PLANNING STUDIES SUBJECTS TOPICS WORKING



Name:	Date:





Select a task from the choice board below.

Time Capsule

Gather items that represent you and your current interests. Write a letter to your future self explaining why you chose each item and seal it in a container. Store it in a safe place to open at the end of the school year.

Class Flag

Use paper or fabric to design a flag that represents your class. Incorporate symbols, colors, and mottos that reflect your collective identity. Be prepared to explain the significance of your design.

Letter to Yourself

Imagine yourself one year from now. Write a letter to your future self describing your goals, hopes, and expectations for the upcoming school year. Seal it in an envelope and keep it in a place where you can find it easily.

Classroom Playlist

Compile a list of songs that you think would make a great classroom playlist. Include a brief explanation for each song, describing why you chose it and how it contributes to a positive learning environment.

Personal Goals

Reflect on your academic and personal aspirations for the school year. Write down three specific goals you want to achieve and outline steps you can take to reach them. Display your goals somewhere visible.

Book Cover

Imagine the year ahead as a book you haven't read yet.
Design a cover for it that reflects your predictions of the 'story' and its themes.
Write a brief paragraph explaining your design choices.

Tour Video

Use your phone or a camera to record a video tour of your classroom. Highlight key areas, such as the library, desks, and bulletin boards. Introduce yourself and share what you're looking forward to this school year.

"How-To" Guide

Think of a skill or activity that you're good at, whether it's solving a math problem, drawing a picture, or making a paper airplane. Write a step-by-step guide explaining how others can learn to do it too.

Capture Collage

Gather photos, magazine clippings, and other materials that represent your interests, hobbies, and personality. Arrange them on a poster board or digital canvas to create a collage that introduces yourself to your classmates.

BACK TO SCHOOL SCAVENGER HUNT

You are an explorer. Find the things on your card at school and draw them into the boxes below.

Something soft.

Something with wheels.

Something that smells good.

Something with eyes.


Something made of metal.

Something white.

BACK TO SCHOOL SCAVENGER HUNT

Place a $\sqrt{}$ check next to each item you find. The first one to find all the items wins.






SCHOOL SUPPLIES VOCABULARY

Look at the pictures and write the words in the correct place. There are three extra words that you won't need.

Pen	Books	Notebook	Folder	Pencil	School bag
Rulers	Eraser	Scissors	Marker	Glue	Sharpener



RESOURCE PAGE













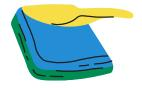











































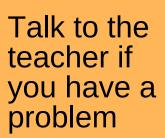
CLASSROOM RULES



Be kind and respectful to everyone.

Let's start the day by being on time, every time!

Let's all do our best!





Believe in yourself and try new things.

CLASSROOM

- Raise your hand before you speak.
- Work quietly and do not disturb others.
- Listen when others are speaking.
- Keep hands, feet, and objects to yourself.
- Show respect for school and personal property.



Work quietly and do not disturb others

Follow directions the first time

Listen when others are speaking

Show respect for school



Name:	Class:
Write one thing you learned from	n today's lesson.
Write one thing you did not under	rstand from today's lesson.
Write one thing you would like to	learn more about:



Name: Class:	
Write one thing you learned from today's lesson.	
Write one thing you did not understand from today's lesson.	
Write one thing you would like to learn more about:	



Exit Ticket



out this lesson: ave: nt thing I learne		
nt thing I learne	•	
nt thing I learne	•	
_	•	
Exit T	icket	0
	Date: _	
out this lesson:		
1	nave: 	nave: ant thing I learned today:

For the Classon

